

The ultimate filtration & drying technology



Heater & Filter Heater Packages

Walker Filtration has a range of 8 cool to touch in-line heater packages with unique features that deliver various compressed air temperatures to suit your application requirements.

Suitable for use in both industrial and breathing air applications, Walker Filtration's range of Heaters and Filter Heater Packages allow air to be filtered and temperature controlled between 68°F and 248°F (20°C and 120°C).

Our range of compressed air in-line heater systems use an open coiled heating element and high accuracy output temperature sensing device. This combination of a fast responding heater and sensor allows the unit to adjust quickly to any variations in flow rate or line pressure, without deviation in the output temperature.

A compact solid-state temperature controller is mounted on top of the heater unit, allowing the exact temperature output to be indicated by a bi-metallic thermometer which is clearly visible at the front of the heater.



Comprehensive Range
NPT threaded connections from
3/8" to 1/2". RP (BSP parallel)
available upon request



Drain Valve IncludedSemi-automatic drain valve fitted to all heaters as standard



Bi-metallic Thermometer

Heaters available with and
without bi-metallic thermometer

- Combined Heating and Filtration Solutions
 Heaters can be supplied directly mounted to Walker
 Filtration pre-filters to ensure that processed air is clean
- Product Safety in Mind Bi-metallic thermometer located internally within the heater isolates power to the heater if temperature exceeds 257°F (125°C)
- Variable Temperature Control Air can be filtered and controlled at any temperature between 68°F and 248°F (20°C and 120°C) providing a versatile heater suitable for both industrial and breathing air applications

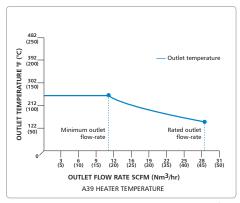


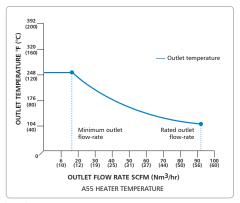




Technical Specification

Filter	Pipe size inches	Inlet flow rate		Dimensions inches (mm)			Weight		Element
model		SCFM	Nm³/hr	Α	В	C	lbs	kg	model
A39BH	3/8	27	46	3.46 (88)	5.12 (130)	13.27 (337)	3.7	1.7	-
A39TH	3/8	27	46	5.43 (138)	5.12 (130)	13.27 (337)	4.4	2.0	-
A39FH	3/8	27	46	6.93 (176)	5.12 (130)	13.27 (337)	4.8	2.3	E511 XA
A39FTH	3/8	27	46	8.90 (226)	5.12 (130)	13.27 (337)	8.8	4.0	E511 XA
A55BH	1/2	54	92	3.46 (88)	5.12 (130)	13.27 (337)	3.7	1.7	-
A55TH	1/2	54	92	5.43 (138)	5.12 (130)	13.27 (337)	4.4	2.0	-
A55FH	1/2	54	92	6.93 (176)	5.12 (130)	13.27 (337)	4.8	2.3	E511 XA
A55FTH	1/2	54	92	8.90 (226)	5.12 (130)	13.27 (337)	8.8	4.0	E511 XA

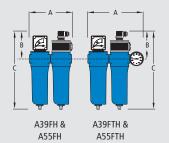




Tests conducted at an ambient room temperature of 68°F (20°C)

Heater specification	230 v	olt AC	115 volt AC		
Supply voltage	230 volt A	.C-50/60Hz	115 volt AC-50/60Hz		
Power rating	1.5	SKw	1.5Kw		
Maximum working pressure	232 psig	16 barg	232 psig	16 barg	
Controlled output range	68°F to 248°F	20°C to 120°C	68°F to 248°F	20°C to 120°C	
Minimum inlet temperature	-4°F	-20°C	-4°F	-20°C	

A39BH & A39TH & A55TH



Technical Notes

- 1. Semi-automatic Drain Valve (SDV25) is fitted to all heaters. Float Operated Automatic Drain Valve (ADVS16) is fitted to pre-filters.
- 2. When liquid, oil and water are present, FH or FTH models should be specified.
- 3. Electrical connections to the unit are via an industry standard DIN connector.
- 4. When placing an order, please specify voltage required (example A39FTH-115V).
- If used in a breathing air installation, please note adequate breathing air filtration is required prior to the heater assembly. Heater and filter
 packages will not remove certain types of gases, including carbon monoxide (CO) and carbon dioxide (CO₂).
- 6. Threaded filters are manufactured from cast aluminum alloy and are PED 2014/68/EU compliant for group 2 gases.
- 7. Threaded connections are NPT to ANSI B2.1 as standard. Rp (BSP parallel) to ISO 7/1 upon request.
- 8. Minimum flow rate of 1.7 SCFM (3 Nm³/hr) is recommended.
- 9. The internal bi-metallic strip will activate to cut the power to the heater once the outlet temperature reaches 257°F (125°C).
- 10. Water Separator must be used as pre-filtration.







